

THE MOST VERSATILE SNOWBLOWER LINEUP IN THE INDUSTRY

Three groups of snowblowers, 50 models, each adapted to perform in all types of heavy duty conditions.

Pronovost is recognized for the outstanding performance of its snowblowers and constantly pushing the boundaries with innovative concepts such as PXPL / X-PRO, Inverted models and Open Flight Auger models.

TO WIN THE BATTLE AGAINST SNOW, THE PROS USE PRONOVOST.





Onovo

« My P-620 was hit by a 115-year old falling pine a few years ago. Part of it landed on the chute cranking mechanism and bent the metal, and made the surface of the chute not level all around. The chute would not turn. I used some shims to make it level all around and fixed some small problems and the unit works now. What is amazing is that, with all the damage, none of the welds in the area of the chute or the fish-mouth above the impellers were broken. So it appears that you have some very skilled welders working with Pronovost ! » *Norman Blake, West Baldwin, Maine Owner of a P-620 Snowblower.*

PRONOVOST Series

Years of research, development and intensive testing resulted in snowblowers with characteristics clearly reflecting Pronovost leadership in snowblowing equipment.

GROUP I 11 MODELS

Widths : 54" to 82"

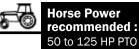


professional.

"Commercial and private user" series, designed for compact and subcompact tractors. Snowblowers offering a remarkable weight-strength ratio. The perfect choice for the true snow removal

GROUP II 18 MODELS

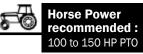
Widths : 80" to 98"



Bringing together the most popular styles among snow removal professionals, snowblowers in this series combine the robustness and manoeuvrability that forged the Pronovost reputation for decades.

GROUP III 8 MODELS

Widths : 98" to 108"



High performance commercial snowblowers for use in difficult conditions that snow removal professionals will appreciate.

New P-82126-HP / P-82126TRC-HP with a new 3-hinged deflector chute as a standard feature.

PRONOVOST Series with hydraulic drive

GROUP GV

7 MODELS Width : 54" to 98"



High performance commercial snowblowers integrating additional features such as :

- Large diameter auger, double ribboned and serrated.
- Drive chain protected by sealed guard as per IP53 index (Patent Pending).





Boasting a range of more than 50 PTO driven snowblower models, we have developed a high performance hydraulic drive system that allows us to combine the best snowblower for every type of utility vehicle and wheel loader.

Our hydraulic driven snowblowers typically have the following characteristics :

- Open and serrated auger.
- Quick adjust skid shoes.
- Hydraulic chute rotation and deflector.
- High performance with piston engine.



<image>

STANDARD FEATURES ON PRONOVOST SERIES SNOWBLOWERS

Semi-industrial chute with greasable hinges and removable access panel.

Chute rotation kit with hydraulic motor.

Main heavy duty PTO shaft protected

(reversible on Groupe II, III and GV).

Automatic double chain binder.

Adjustable 3 point hitch.

Robust reinforced sides.

and more efficient.

• Chute base on antifriction ring.

Balanced auger.

by shear bolt.

• Hydraulic cylinder for chute deflector adjustment.

Removable scraper blade set on a 6° angle

Quick adjust skid shoes, high quality steel.

Lighter balanced impeller, which is stronger

Pronovost Red color.

Easy maintenance.

MODELS WITH ADDITIONAL FEATURES P-82126(TRC)-HP AND P-82126(TRC)-GV

TRC models (with rotary drum).

Roller bearing encased in ductile cast iron.

Hydraulic motor for rotary drum rotation on

- Chute with 3 hinged deflectors.
- Hardox 450 impeller housing.


GROUP GV

•

•

- Balanced, large, double ribboned, and serrated auger.
- Drive chain protected by sealed guard.
- Rubber deflector flap.

CHARACTERISTICS & OPTIONS



Protost

DRUM ROTATION by orbit motor for all TRC models. Bolted rotating drum (thereby removable) mounted on UHMW

bearing.

2022 New options

ICE SCRAPER BLADE

- Easy installation, requires no tool.
- Scraper icy surfaces to create a grooved finish that increases grip.
- No additional oil outlet or any modification required on the snowblower.

HYDRAULIC FLOTATION SKI

- Allows to use the snowblower at a constant height above the ground, without scraping it.
- Allows to compact a hard and uniform snow bottom in the gravel entrances while preventing gravel from entering the snowblower.
- Allows to blow on a grassy surface while avoiding contact of the snowblowers blade with the ground.

HYDRAULIC WHEELS

Hydraulic wheels permit using the snowblower at a constant height from the ground without scraping it.



LATERAL BLADE OPTION High quality steel.

AUGER OPTIONS

Upper auger.

• Full flight serrated auger.

SKID SHOES

High quality steel, quick adjust.

SOLES OPTIONS

Hardox 450	Hardox 600
Long life.	Extra long life.
Yellow.	Red.

Stainless steel Rust proof. Blue.

CHUTE



Semi-industrial chute With greasable hinges and removable access panel.

Semi-industrial chute with 3 deflectors, with greasable hinges and removable

access panel.

Now available on several models



Industrial chute **Ouick attach** industrial chute with greasable hinges and removable access panel.



24" or 48" extension for industrial chute.

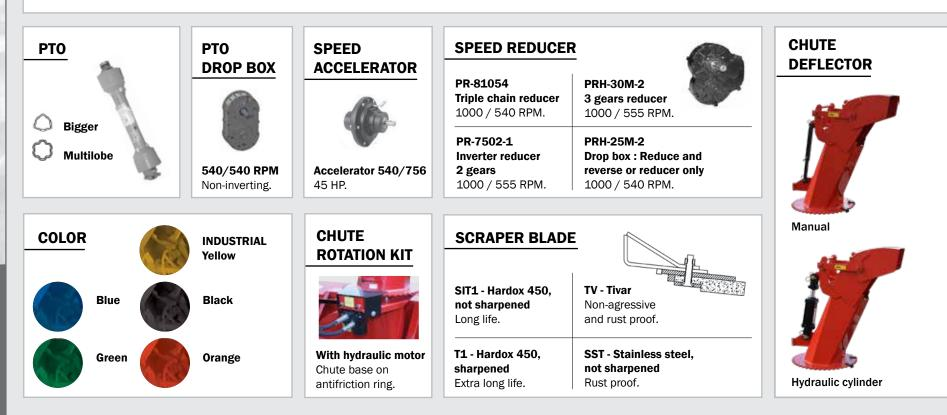


Telescopic chute Hydraulic telescopic industrial chute. a versatile chute for general use, with greasable hinges and access panel.



Working lights optional on telescopic chutes.

Round deflector telescopic chute Hydraulic telescopic industrial chute with rounded deflector designed for truck loading, greasable hinges and access panel.



TESTIMONIAL

« The staff at Pronovost is very easy to work with and produce sturdy snowblowers at a very reasonable price. They are very responsive to our needs and continue to improve their products to exceed our expectations. Pronovost designs, builds and sells the higest value snowblower attachments available. Pronovost snowblowers continue to be the #1 choice of snow removal professionals in Lake Tahoe region. » Darin R Smith, Alpine Smith, Inc. Lake Tahoe



		GROUP I							GROUP II				
		P-540	P-620	P-680	P-720	P-720-74	P-720-80	P-82126-HP	P-800	P-860	P-862	P-860-92	
SPECIFICATIONS		-	-	-	P-720TRC	P-720TRC-74	P-720TRC-80	P-82126TRC-HP	P-800TRC	P-860TRC	P-862TRC	P-860TRC-92	
HP PTO recommended	minmax.	18-25	20-30	25-40	25-40	35-45	35-45	45-65	50-70	50-80	50-80	50-80	
Working width	in. <i>mm</i>	54" 1371	62" 1574	68" 1727	72" 1828	74" 1879	80" 2032	82" 2083	80" 2032	86" 2184	86" 2184	92" 2336	
Cutting height	in. <i>mm</i>	28" 711	30" 711	30" 762	30" 762	30" 762	30" 762	30" 762	34" 864	36" 914	42" 1067	36" 914	
Drum diameter*	in. <i>mm</i>	22" 559	24" 559	24" 609	24" 609	26" 660	26" 660	26" 660	26" 660	28" 711	28" 711	28" 711	
Depth of drum	in. <i>mm</i>	9" 229	9" 229	101/2" 267	10½" 267	101⁄2" 267	101⁄2" 267	12" 305	12" 305	12" 305	12" 305	12" 305	
Number of impeller blades		4	4	4	4	4	4	4	4	4	4	4	
Impeller shaft diameter	in. <i>mm</i>	11⁄4" 32	1¼" 32	1º/16" 40	1º/16" 40	1º/16" 40	1º/16" 40	1º/16" 40	1º/16" 40	1º/16" 40	1º/16" 40	1º/16" 40	
Height - impeller center	in. <i>mm</i>	14" 356	15" 356	15" 381	15" 381	16½" 419	16½" 419	16½" 419	16½" 419	17½" 444	17½" 444	171⁄2" 444	
Impeller RPM		540	540	540	540	540	540	540	540	540	540	540	
Number of auger		1	1	1	1	1	1	1	1	1	2	1	
Main auger diameter	in. <i>mm</i>	16" 406	16" 406	19" 483	19" 483	19" 483	19" 483	22" 559	23" 584	23" 584	23" 584	23" 584	
Upper auger 14" 355 mm diam	neter	-	-	-	-	-	-	-	-	-	Std.	-	
Drive chain		50	50	60	60	60	60	60	80	80	80	80	
Hitch category		1	1	1	1	1	1	1	1&2	1&2	1&2	1&2	
Standard PTO shaft		T20	T20	T40	T50	T50	T50	T50	T50	T60	T60	T60	
Weight including PSIG chute	lbs <i>kg</i>	643 292	649 290	863 391	883 401	945 429	975 442	1060 481	1268 577	1475 669	1514 734	1515 687	
Weight including PSIG chute (TI	RC)lbs <i>kg</i>	-	-	-	1020 463	1085 492	1115 506	1195 542	1405 639	1645 746	1648 749	1685 764	

* P-82126(TRC)-HP and P-82126(TRC)-GV come standard with impeller housing contour in Hardox 450.





NEW MODEL OPEN FLIGHT AUGER SERIES P-82126-GV

- Semi-industrial chute PC3C-GR1,5 with 3 deflectors, with greasable hinges and removable access panel.
- Hardox 450 impeller housing contour.

GROUP II						GROUP III				GROUP GV			
P-920	P-920-98	P-922	P-922-98	P-98134	P-980	P-1020	P-1040	P-1080	P-54126-GV	P-82126-GV	P-92130-GV	P-98134-GV	
P-920TRC	P-920TRC-98	P-922TRC	P-922TRC-98	P-98134TRC	P-980TRC	P-1020TRC	P-1040TRC	P-1080TRC	-	P-82126TRC-GV	P-92130TRC-GV	P-98134TRC-GV	
75-95	75-95	90-125	90-125	90-125	100-150	100-150	100-150	100-150	50-70	50-70	75-95	90-125	
92" 2336	98" 2489	92" 2336	98" 2489	98" 2489	98" 2489	102" 2591	104" 2641	108" 2743	54" 1371	82" 2083	92" 2336	98" 2489	
39" 991	39" 991	44" 1118	44" 1118	40" 1016	48" 1219	48" 1219	48" 1219	48" 1219	30" 762	30" 762	42" 1066	44" 1118	
30" 762	30" 762	34" 864	34" 864	34" 864	34" 864	34" 864	34" 864	34" 864	26" 660	26" 660	30" 762	34" 864	
12" 305	12" 305	12" 305	12" 305	12" 305	15" 381	15" 381	15" 381	15" 381	12" 305	12" 305	12" 305	12" 305	
5	5	6	6	6	6	6	6	6	4	4	5	6	
2" 50,8	2" 50,8	2" 50,8	2" 50,8	2" 50,8	2" 51	2" 51	2" 51	2" 51	1 ⁹ /16" 40	1 ⁹ /16" 40	2" 51	2" 51	
20" 508	20" 508	21" 533	21" 533	21" 533	211⁄2" 546	21½" 546	211⁄2" 546	211⁄2" 546	16½" 419	16½" 419	20" 508	21" 533	
540	540	540	540	540	540	540	540	540	540	540	540	540	
1	1	2	2	1	1 opt. 2	1 opt. 2	1 opt. 2	1 opt. 2	1	1	1	1	
23" 584	23" 584	23" 584	23" 584	23" 584	26" 660	26" 660	26" 660	26" 660	25" 635	25" 635	32" 813	32" 813	
-	-	Std.	Std.	-	Opt.	Opt.	Opt.	Opt.		-	-	-	
80	80	80	80	80	100	100	100	100	60	60	80	80	
2	2	2	2	2	2	2	2	2	1	1	2	2	
T80	T80	T80	T80	T80	T80	T80	T80	T80	T50	T50	T80	T80	
1945 884	1985 902	2240 1016	2300 1043	2095 950	2093 951	2485 1127	2113 961	2530 1148	1013 460	1270 577	2361 1073	2540 1152	
2245 1020	2285 1038	2540 1152	2600 1179	2405 1091	2765 1254	2785 1263	2805 1272	2850 1293	-	1380 627	2511 1141	2912 1321	

Design and specifications subject to change without notice.



INVERTED Series

Blow snow going forward, work faster ! The draw behind snowblower, while still installed at the rear of the tractor, allows you to blow snow while travelling forward.

Pronovost

CYCLONE BY PRONOVOST Series

Cyclone snowblower allows more efficient snow removal while featuring galvanized finish, increased visibility and a better balanced weight distribution. Leaves a minimum of snow in the street. C7224:72" C8026:80" C9228:92"



HOT DIP GALVANIZED


SNOWBLOWER

(color option available, not galvanized).

New 2022 model C7224 For sub-compact tractor, weighs less than 1000 lbs.

TESTIMONIAL

"The Cyclone snowblower is great ! It can move a lot of snow in a hurry, and it's efficient with the wings. It uses less fuel because lane ways can be cleared in fewer passes. Overall, I like this blower a lot because it is very easy to run and keep the snowy mess off the roads. Also, I find this machine has better visibility compared to other snowblowers." *Adrian W, Operator*



with floating skid shoes, available as an option.

STANDARD FEATURES CYCLONE AND PRONOVOST P-INV SERIES

- Semi-industrial chute with greasable hinges and removable access panel.
- Chute base on antifriction ring.
- Hydraulic cylinder for chute deflector adjustment.
- Chute rotation kit with hydraulic motor.
- PTO shaft.
- Balanced auger.
- Lighter balanced impeller, which is stronger and more efficient.
- Robust reinforced sides.
- Adjustable front 3 point hitch.
- High quality steel removable scraper blade set on a 6° angle and reversible on certain models.
- Quick ajust skid shoes, high quality steel on certain models.
- Automatic double chain binder.
- Roller bearings encased in ductile cast iron.
- Easy maintenance.

PRONOVOST P-INV Serie

Inverted snowblower with gear box placed at FRONT of snowblower.

 $\begin{array}{l} \textbf{P-INV-74}: 74"\\ \textbf{P-INV-80}: 80"\\ \textbf{P-INV-92}: 92"\\ \textbf{P-INV-92-102}: 102"\\ \end{array}$



- Pronovost Red color for P-INV Series.
- Hot dip galvanized for Cyclone Series (color option available, not galvanized).



			CYCLONE		P-INV					
SPECIFICATIONS		C7224	C8026	C9228	P-INV-74	P-INV-80	P-INV-92	P-INV-92-102		
HP PTO recommended	minmax.	25-40	40-60	75-100	40-60	40-60	75-100	75-100		
Working width	in. <i>mm</i>	72" 1829	80" 2032	92" 2337	74" 1880	80" 2032	92" 2337	102" 2591		
Cutting height	in. <i>mm</i>	24" 610	28" 711	23" 584	28" 711	28" 711	34" 864	34" 864		
Drum diameter	in. <i>mm</i>	24" 610	26" 660	28" 711	26" 660	26" 660	30" 762	30" 762		
Depth of drum	in. <i>mm</i>	10,5" 267	10,5" 267	12" 305	101/2" 267	101⁄2" 267	12" 305	12" 305		
Number of impeller blades		4	4	4	4	4	4	4		
Impeller shaft diameter	in. <i>mm</i>	1 ⁹ /16" 40	19/16" 40	19/16" 40	19/16" 40	19/16" 40	1º/16" 40	1º/16" 40		
Height - impeller center	in. <i>mm</i>	21" 533	23" 584	25 ³ /8" 645	15" 381	15" 381	18½" 470	18½" 470		
Impeller RPM		540	540	540	540	540	540	540		
Number of auger		1	1	1	1	1	1	1		
Main auger diameter	in. <i>mm</i>	14" 356	16" 406	16" 406	16" 406	16" 406	21 ¹ /4" 540	21 ¹ /4" 540		
Drive chain		50H	60	80	60	60	80	80		
Hitch category		1	1	2	1	1	2	2		
Standard PTO shaft		T40	T50	T60	T50	T50	T60	T60		
Approx. weight blade and cylinder	lbs <i>k</i> g	171 78 ¹	220 100 ¹	227 103 ¹	90 41	94 43	154 70	162 73		
Weight including chute	lbs <i>kg</i>	987 449	1195 542	1720 780	970 440	960 435	1805 819	1845 837		

¹ Approx. weight hydraulic wings and cylinder

Design and specifications subject to change without notice.

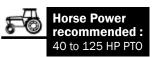


PXPL / X-PRO Series

Scrape or blow going forward, work more efficiently ! For the operator looking for high efficiency. The X-PRO push and pull snowblower allows the operator to scrape or use as a conventional snowblower. The X-PRO blade is quick and easy to use on a large or restricted area and can be lifted to allow for conventional use. In many cases, eliminates the need of a loader bucket or plow blade. The PXPL/X-PRO is adapted to perform in all types of heavy duty conditions.

5 MODELS

Widths : 80" to 98"



STANDARD FEATURES

- X-PRO blade, provided with high quality steel scraper blade and skid shoes.
- Semi-industrial chute with greasable hinges and removable access panel.
- Chute base on antifriction ring.
- Hydraulic cylinder for chute deflector adjustment.
- Chute rotation kit with hydraulic motor.
- Balanced auger.
- Lighter balanced impeller, which is stronger and more efficient.
- Automatic double chain binder.
- Removable and reversible scraper blade, high quality steel, set on a 6° angle, reversible on certain models.
- Quick adjust skid shoes, high quality steel.
- Adjustable 3 point hitch.
- Robust reinforced sides.
- Roller bearings encased in ductile cast iron.

TESTIMONIAL

« As a snow removal professional for the last 30 years, I have run pretty much all the different snowblower brands. But since I tried my first Pronovost P-1040 back in 2002, I've never considered switching back again as the difference stood out right away. The Pronovost snowblowers run so smooth, you don't hear them. Last year, I tried a new brand that is claiming to be the new standard in snowblower. Well, I have to say that it was fine in hard snow but it just didn't work in wet snow. I'll stick with my Pronovost. » *Rosaire Roy*

Edmunston, New-Brunswick











X-PRO BLADE OPTIONS

Tivar scraper blade and skid shoes

Hardox 450 scraper Stai

blade and skid shoes

Stainless steel scraper blade and skid shoes

SPECIFICATIONS		PXPL-80	PXPL-86	PXPL-86-92	PXPL-92	PXPL-92-98
HP PTO recommended	minmax.	40-55	50-75	50-75	75-125	75-125
Working width	in. <i>mm</i>	80" 2032	86" 2184	92" 2336	92" 2336	98" 2489
Cutting height	in. <i>mm</i>	28" 711	28" 711	28" 711	34" 864	34" 864
Drum diameter	in. <i>mm</i>	26" 660	28" 711	28" 711	32" 813	32" 813
Depth of drum	in. <i>mm</i>	101⁄2" 267	12" 305	12" 305	12" 305	12" 305
Number of impeller blades		4	4	4	5	5
Impeller shaft diameter	in. <i>mm</i>	1º/16" 40	19/16" 40	19/16" 40	2" 51	2" 51
Height - impeller center	in. <i>mm</i>	16½" 419	16" 406	16" 406	18 ¹ /4" 464	18¹/4" 464
Impeller RPM		540	540	540	540	540
Number of auger		1	1	1	1	1
Main auger diameter	in. <i>mm</i>	16" 406	16½" 419	16½" 419	191⁄2" 495	191⁄2" 495
Drive chain		50	80	80	80	80
Hitch category		1	2	2	2	2
Standard PTO shaft		T50	T60	T60	T80	T80
Weight including chute base	lbs kg	1220 553	1889 857	1943 881	2530 1148	2540 1152

Design and specifications subject to change without notice.

Discover the PUMA & LYNX SERIES for home use.







PUMA

PUMA INVERTED

LYNX



Visit our WEBSITE ! www.pronovost.qc.ca

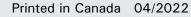
- See our snowblowers in action. \checkmark
- Learn more about our snowblowers. ~
- Compare models. \checkmark
- \checkmark Find the right snowblower for you.
- Discover the whole product range. \checkmark

Discover the INDUSTRIAL SERIES for public works.



INDUSTRIAL, OPEN FLIGHT AUGER (PGV) INDUSTRIAL, FULL FLIGHT AUGER

FOR SIDEWALK







Les Machineries PRONOVOST INC. 260, Haut du Lac Sud (route 159), St-Tite, Quebec, Canada, GOX 3HO Tel.: (418) 365-7551 Fax: (888) 652-9270 info@pronovost.qc.ca • www.pronovost.qc.ca

